Moving Toward a Performancebased Federal-aid Highway Program

National Bridge Management,
Inspection and Preservation Conference
St. Louis, MO
October 31 – November 4, 2011

Butch Wlaschin Federal Highway Administration



Presentation Outline

- Why Manage Performance?
- Managing Performance at a National Level
 - Concepts
 - FY 2012 Budget Request
 - Integrating Maintenance
- Ongoing Efforts to Manage Performance

What is Performance Management?

Performance Management of the Federal Highway Program is a systematic approach to making investment and strategic decisions using information about the condition and performance of the system and developing an approach to achieve a desired set of national goals







Performance Management In Action

2007 Annual Attainment Report

on Transportation System Performance

Maryland Transportation Plan & Consolidated Transportation Program

Maryland DOT



State of the System 2005



PERFORMANCE

Virginia Department of Transportation

State of the System 2005 **Bay Area Transportation**

Dashboard



Business Plan 2004 & 2005 Ohio Department of Transportation







The Gray Notebook for the quarter ending December 31, 2005



Measures, Markers and Mileposts Washington State Department of Transportation

Good to Great Strategic Plan and Annual Report New Mexico DOT





Tracker Missouri Department of **Transportation**




USDOT Performance Report

Performance Measure	2004	2005	2006	2007	2008	2009	2010 Target	2010 Actual	Met / Not Met
Percentage of travel on the National Highway System (NHS) meeting pavement performance standards for "good" rated ride.	52	52	54	57	56	57	58	58*	Met
Percentage of deck area on National Highway System (NHS) bridges rated as deficient, adjusted for average daily traffic.	32.0	29.9	29.2	29.7	29.5	29.2	28.9	28.7	Met

Performance Measure	2004	2005	2006	2007	2008	2009	2010 Target	2010 Actual	Met / Not Met
Passenger vehicle occupant highway fatality rate per 100 million passenger vehicle miles traveled (VMT).	1.17	1.15	1.10	1.04	1.03	0.98 – 1.04#	0.99	0.87#	Met

Condition Reporting

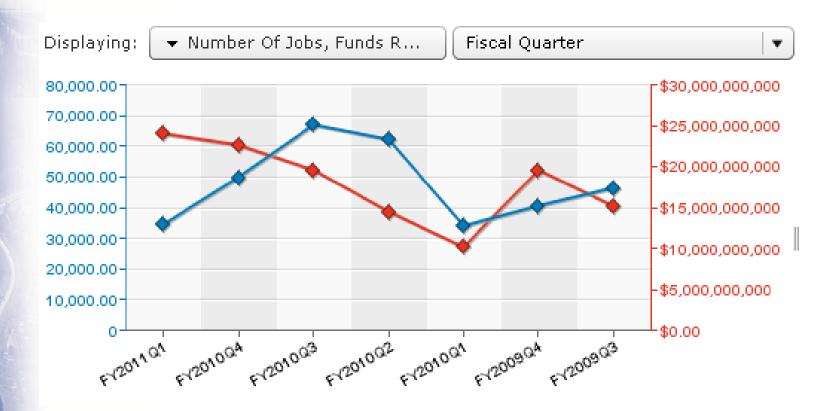


Report to Congress

- System Conditions
- Operational Performance
- Safety
- Revenue and Expenditures
- Investment Analysis

Difficult to associate performance with federal investments

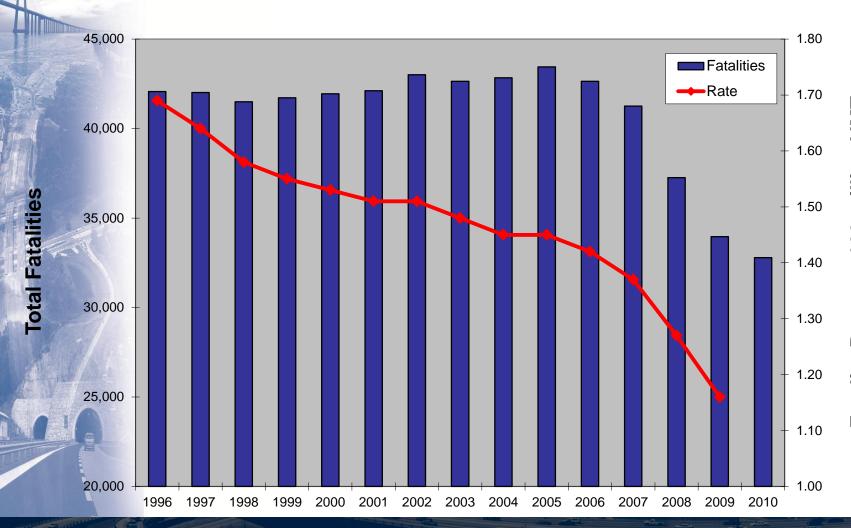
ARRA Reporting Outcomes



National Commission Recommendations for a New Federal Compact for Surface Transportation

- Strong Federal role focused on national goals
- Consolidated program structure
- Performance management
- Many groups issued reports supporting many of the Commission's recommendations, all embraced a performance-based program (U.S. DOT, AASHTO, AMPO, APTA, GAO, and more)

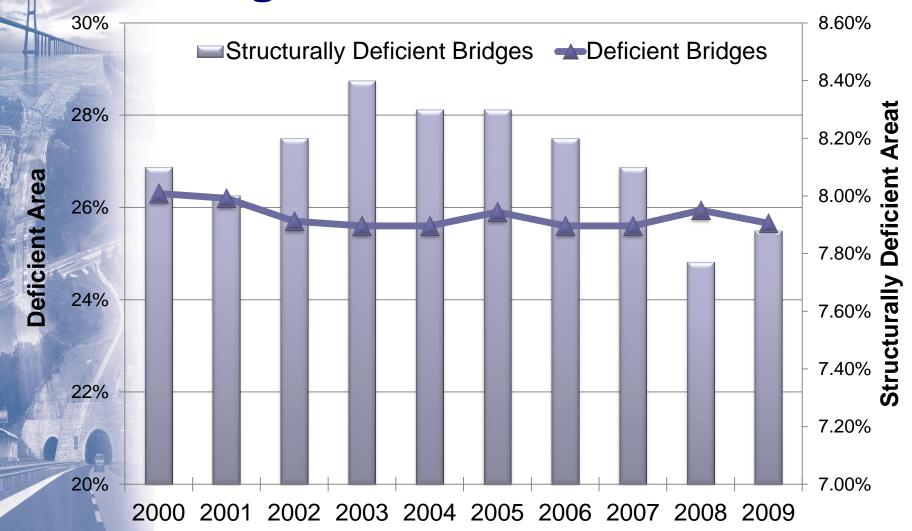
Fatality Trends



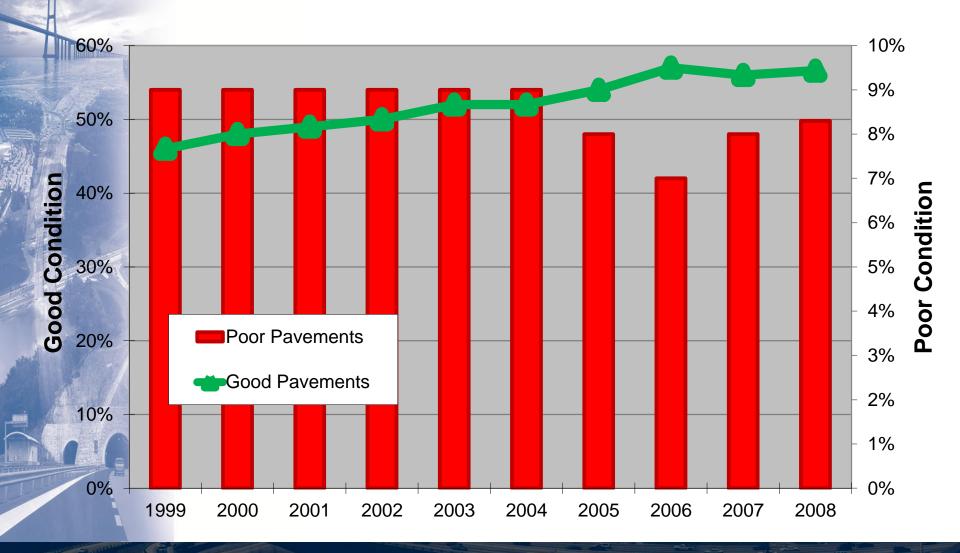
Fatality Rate per 100 million VMT



NHS Bridge Condition Trends



Pavement Condition Trends



FHWA Budget Highlights

- Simplify the highway program structure by consolidating over 55 programs to 5 core programs
- Focus investment on safety, state of good repair, and livability
- Increase attention to highways of national interest through the enhanced National Highway System
- Establish a performance-based highway program

FY 2012 Budget Programs

Core Federal-aid Highway Programs

- -Safety
- -National Highway Program
- -Livable Communities
- -Federal Allocation
- Research, Technology, & Education

FY 2012 Budget: Outlines Performance Management Process

- Secretary, with input, establishes quantifiable performance measures and national performance goals
- States work in partnership with FHWA to set state targets
- Envisions planning process as vehicle to implement performance management
- Calls on States to report annually on progress in meeting targets
- Provides additional flexibility when targets are met
- Requires performance improvement plan when targets not met

Performance Management Framework

1. National Goal Areas

2. Performance Definitions & Metrics

3. National & State Targets

4. Investment Plans & Strategies

5. Program Delivery

6. Monitoring, Evaluation, & Reporting

Framework Elements



National Goal Areas

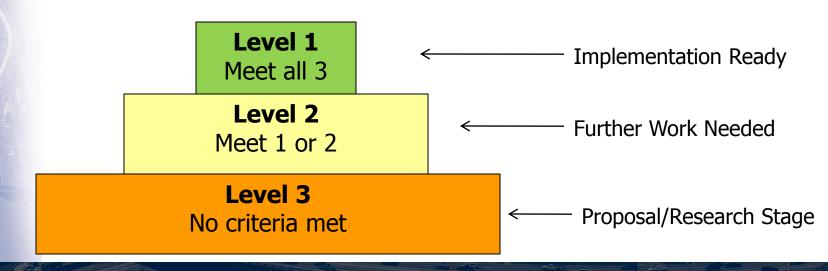
- Want relatively few performance areas that broadly reflect national interests
 - Safety
 - Pavement and bridge condition
 - Reliability
 - Freight/economic competitiveness
 - Environment/climate change
 - Livability



Performance Definition and Metrics

Performance Metric Criteria

- 1) General consensus on the definition of a measure
- 2) Common or centralized approach to data collection in place
- 3) Availability of consistent data across states established through a national comparative analysis or other research effort

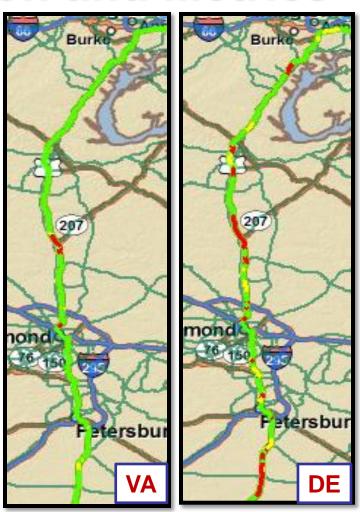




Performance Definition and Metrics

Consistent Use of Metric

- Example:
 - Good
 - Fair
 - Poor

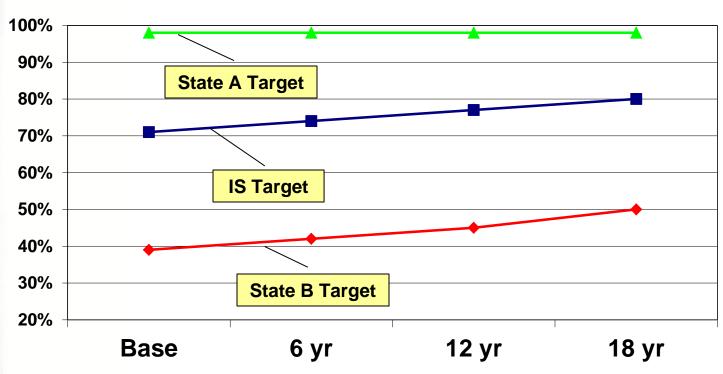


National and State Targets

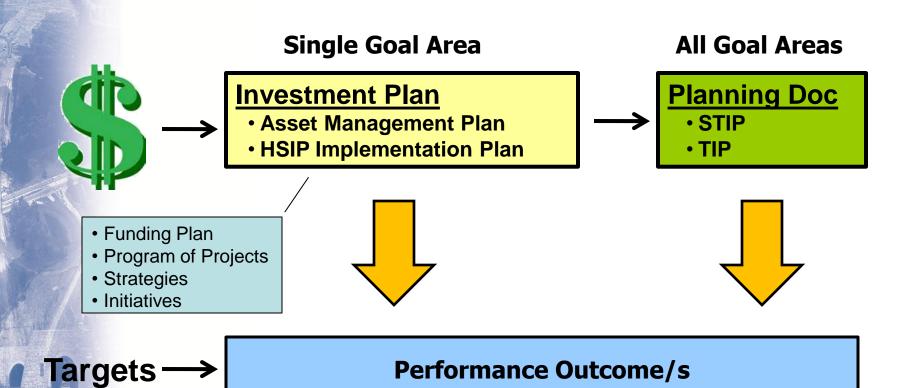
- Target Setting Concepts
 - National targets
 - Address national goal
 - Constrained (Fiscal + other)
 - Optimal Outcome
 - Focus on federal interest
 - State and MPO targets
 - Support national target
 - Constrained (Fiscal + other)
 - Multiple owners
 - All revenue sources

National and State Targets





Investment Plans and Strategies



Program Delivery

- Deliver a program in support of the investment plan
- Track during the year to evaluate potential to achieve targets
- Indicator Areas
 - Deliver Program as Planned
 - On Time On Budget Delivery
 - Quality Construction



Monitor, Evaluate and Report

- Routinely monitor outcome performance
- Analyze data at a State and national level
- Identify best practices
- Report findings and outcomes
- States report on a regular basis
- Accountability on performance

FY 2012 Budget: Pavement and Bridges

- Performance requirements limited to enhanced NHS
- Requires risk-based asset management plan
- Provides Accountability:
 - If State meets targets for 3 consecutive years, it may use apportionments on non-NHS roads
 - States that do not meet targets for 2 consecutive years will be required to develop performance improvement plan

Ongoing FHWA Efforts

- Establish Office of Program Performance Management
- Build internal capacity to support performance-based program
- Develop analysis tools and training to assist States/Locals in advancing performance management
- Facilitate collaboration between highway and transit communities

Ongoing FHWA Efforts

- Continue to work in partnership with AASHTO to advance all elements of performance management
- More fully develop measures/data/systems in Safety, Pavement and Bridge areas
- Invest in research in other goal areas
- Develop methodology to integrate performance management into the planning process



FHWA's Commitment to Performance Management

- Natural evolution to improve decision making and resource allocation
- Improves transparency and accountability for federal funds
- Opportunity to advance performance management practices prior to legislation